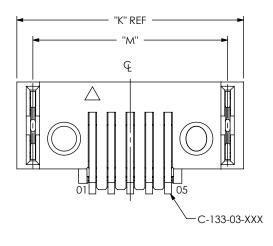


## REVISION F



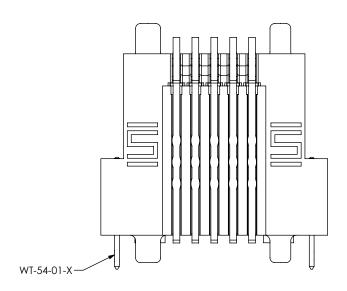
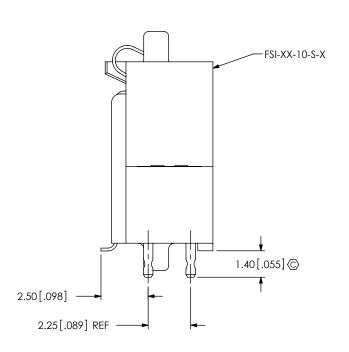


FIG 2
-WT OPTIONS
(FSI-105-10-X-S-AD-WT SHOWN)
(SAME AS FIG 1, EXCEPT AS SHOWN)
(FOR -06 & -10 HEIGHT ONLY)
(NOT AVAILABLE WITH THREADED INSERT OPTION)

TABLE 4					
No. OF POS	"K"	"M"			
-05	12.00 [0.472]	10.305 [0.4057]			
-10	17.00 [0.669]	15.305 [0.6026]			
-15	22.00 [0.866]	20.305 [0.7994]			
-20	27.00 [1.063]	25.305 [0.9963]			
-25	32.00 [1.260]	30.305 [1.1931]			
-30	37.00 [1.457]	35.305 [1.3900]			
-35	42.00 [1.654]	40.305 [1.5868]			
-40	47.00 [1.850]	45.305 [1.7837]			
-45	52.00 [2.047]	50.305 [1.9805]			
-50	57.00 [2.244]	55.305 [2.1774]			



## PROPRIETARY NOTE

THIS DOCUMENT CONTAINS INFORMATION CONFIDENTIAL AND PROPRIETARY TO SAMTEC, INC. AND SHALL NOT BE REPRODUCED OR TRANSFERRED TO OTHER DOCUMENTS OR DISCLOSED TO OTHERS OR USED FOR ANY PURPOSE OTHER THAN THAT WHICH IT WAS OBTAINED WITHOUT THE EXPRESSED WRITTEN CONSENT OF SAMTEC, INC.

DO NOT SCALE DRAWING

SHEET SCALE: 5:1



520 PARK EAST BLVD, NEW ALBANY, IN 47150 PHONE: 812-944-6733 FAX: 812-948-5047 e-Mail info@SAMTEC.com code 55322

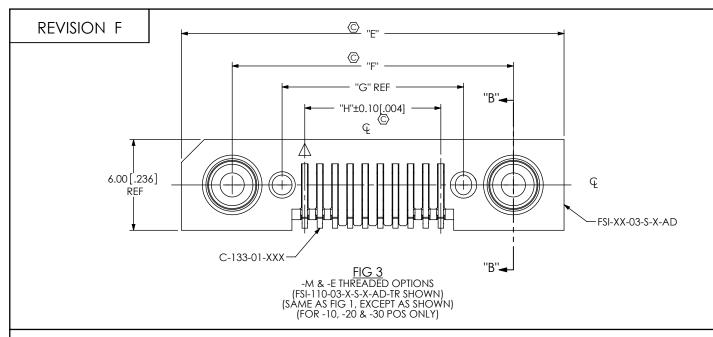
DESCRIPTION:

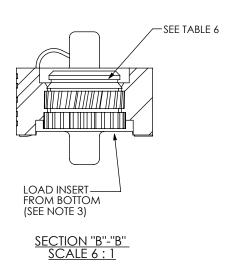
1mm SINGLE ELEMENT INTERFACE

DWG. NO.

FSI-1XX-XX-X-S-X-XX-XX-X-XX

BY: ROY LUO 06/14/2010 SHEET 2 OF 6





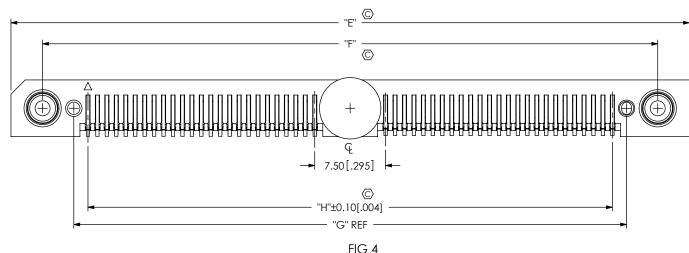


TABLE 6				
OPTION	BODY HEIGHT	INSERT	THREADED	
-F	-03	INS-C-2-56-100	2 x 56	
-⊏	-06 & -10	INS-19-2-56-157	2 x 56	
-M	-03	INS-C-M2-100-N	M2.0 x 4	
-IVI	-06 & -10	INS-19-M2-157-N	M2.0 x 4	

TABLE 5								
No. OF POS	"	E"	"	F"	",	G"	"	H"
-10	25.30	[0.996]	18.60	[0.732]	12.000	[0.4724]	9.000	[0.3543]
-20	35.30	[1.390]	28.60	[1.126]	22.000	[0.8661]	19.000	[0.7480]
-30	45.30	[1.783]	38.60	[1.520]	32.000	[1.2598]	29.000	[1.1417]
-40	61.80	[2.433]	55.10	[2.169]	48.500	[1.9094]	45.500	[1.7913]
-50	71.80	[2.827]	65.10	[2.563]	58.500	[2.3031]	55.500	[2.1850]

c:\enterprisevault\DWG\MISC\MKTG\FSI-1XX-XX-X-S-X-XX-XX-XX-XX-MKT.SLDDRW

## **PROPRIETARY NOTE**

THIS DOCUMENT CONTAINS INFORMATION CONFIDENTIAL AND PROPRIETARY TO SAMTEC, INC. AND SHALL NOT BE REPRODUCED OR TRANSFERRED TO OTHER DOCUMENTS OR DISCLOSED TO OTHERS OR USED FOR ANY PURPOSE OTHER THAN THAT WHICH IT WAS OBTAINED WITHOUT THE EXPRESSED WRITTEN CONSENT OF SAMTEC, INC.

DO NOT SCALE DRAWING

SHEET SCALE: 5:1



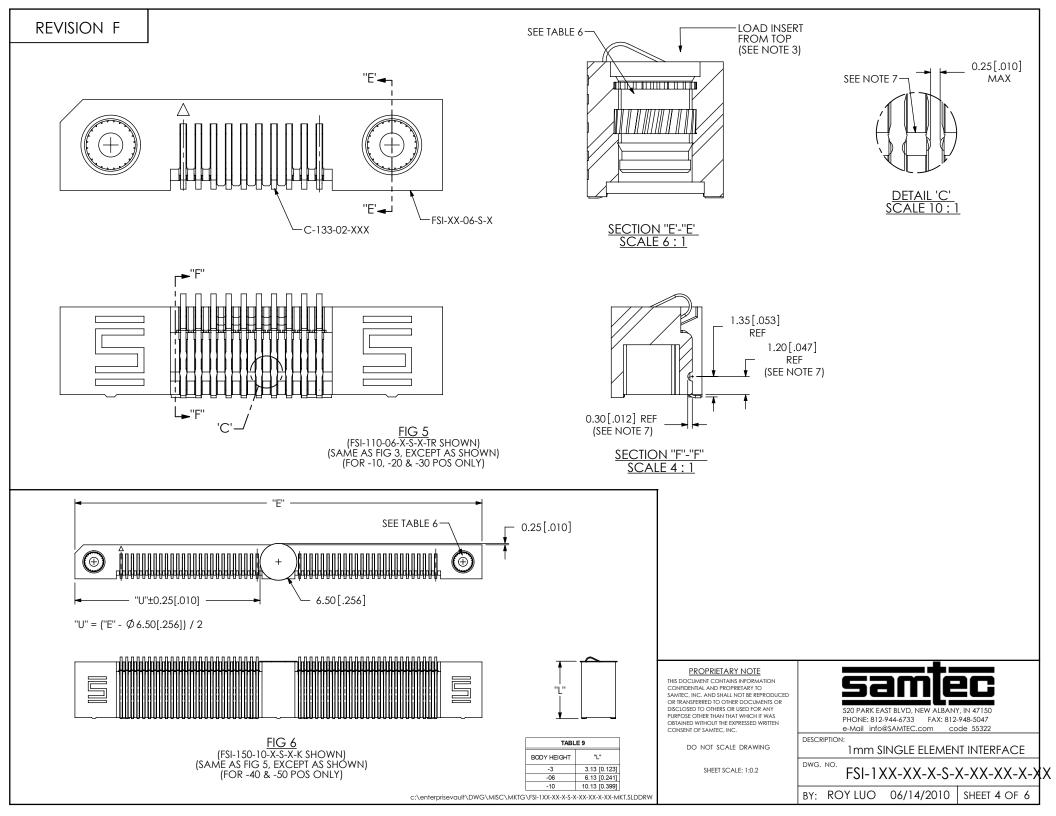
520 PARK EAST BLVD, NEW ALBANY, IN 47150 PHONE: 812-944-6733 FAX: 812-948-5047 e-Mail info@SAMTEC.com code 55322


DESCRIPTION:

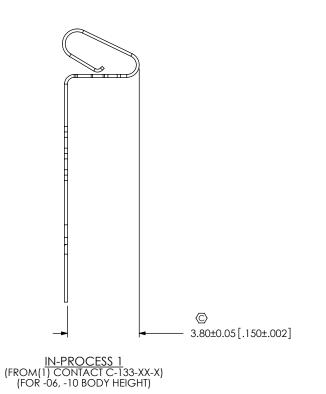
1mm SINGLE ELEMENT INTERFACE

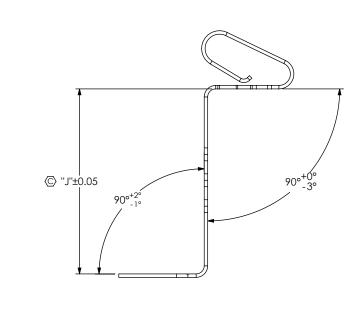
FSI-1XX-XX-X-S-X-XX-XX-XXX

BY: ROY LUO 06/14/2010 | SHEET 3 OF 6



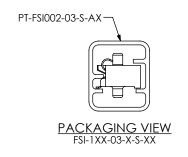


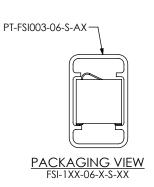


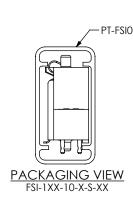


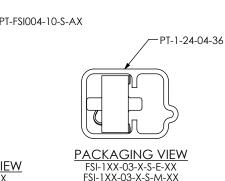
IN-PROCESS 2 (FROM(2) CONTACT C-133-XX-X) (FOR -06, -10 BODY HEIGHT)

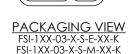
TABLE 8		
BODY	",]"	
HEIGHT	J	
-06	4.15 [0.163]	
-10	8.15 [0.321]	











PACKAGING TABLE				
BODY HEIGHT	TUBE	PLUG		
-03	PT-FSI002-03-S-AX	TP-09		
-03 (-M & -E OPTIONS)	PT-1-24-04-36	TP-09		
-06	PT-FSI003-06-S-AX	TP-09		
-10	PT-FSI004-10-S-AX	TP-09		

## PROPRIETARY NOTE

THIS DOCUMENT CONTAINS INFORMATION CONFIDENTIAL AND PROPRIETARY TO SAMTEC, INC. AND SHALL NOT BE REPRODUCED OR TRANSFERRED TO OTHER DOCUMENTS OR DISCLOSED TO OTHERS OR USED FOR ANY PURPOSE OTHER THAN THAT WHICH IT WAS OBTAINED WITHOUT THE EXPRESSED WRITTEN CONSENT OF SAMTEC, INC.

DO NOT SCALE DRAWING

SHEET SCALE: 6:1



PT-1-24-04-36

520 PARK EAST BLVD, NEW ALBANY, IN 47150 PHONE: 812-944-6733 FAX: 812-948-5047 e-Mail info@SAMTEC.com code 55322

DESCRIPTION:

1mm SINGLE ELEMENT INTERFACE

DWG. NO. \_\_\_\_\_

FSI-1XX-XX-X-S-X-XX-XX-X-X BY: ROY LUO 06/14/2010 SHEET 5 OF 6

c:\enterprisevault\DWG\MISC\MKTG\FSI-1XX-XX-X-S-X-XX-XX-XX-MKT.SLDDRW

REVISION F PROPRIETARY NOTE THIS DOCUMENT CONTAINS INFORMATION CONFIDENTIAL AND PROPRIETARY TO SAMTEC, INC. AND SHALL NOT BE REPRODUCED OR TRANSFERRED TO OTHER DOCUMENTS OR ON IRANSFERRED TO OTHER DOCUMENTS ON DISCLOSED TO OTHERS OR USED FOR ANY PURPOSE OTHER THAN THAT WHICH IT WAS OBTAINED WITHOUT THE EXPRESSED WRITTEN CONSENT OF SAMTEC, INC. 520 PARK EAST BLVD, NEW ALBANY, IN 47150 PHONE: 812-944-6733 FAX: 812-948-5047 e-Mail info@SAMTEC.com code 55322 DESCRIPTION: DO NOT SCALE DRAWING 1mm SINGLE ELEMENT INTERFACE DWG. NO. FSI-1XX-XX-X-S-X-XX-XX-X-SHEET SCALE: 1:0.2 BY: ROY LUO 06/14/2010 SHEET 6 OF 6 c:\enterprisevault\DWG\MISC\MKTG\FSI-1XX-XX-X-X-XX-XX-XX-MKT.SLDDRW