

FIG 1 HTMS-1XX-XX-X-D-SM SHOWN

NOTES:

- REPRESENTS A CRITICAL DIMENSION.
- 2. MAXIMUM CUT FLASH: .010[.25].
- 3. MINIMUM PUSHOUT FORCE: 2 LBS
- 4. MAXIMUM PIN ROTATION IN BODY: 2°
- 5. MAXIMUM ALLOWABLE BOW: .005[.13] INCH/INCH AFTER ASSEMBLY.
- 6. SHEAR TAILS TO DIMENSION SHOWN.
- 7. MAXIMUM BURR ALLOWANCE: .003[.08]
- 8. TUBE POSITIONS -05 THRU -40 ONLY FOR THIS LEAD STYLE, UNLESS OTHERWISE NOTED, LAYER PACKAGE POSITIONS -02 THRU -04.
- 9. TUBE POSITIONS -07 THRU -40 ONLY FOR THIS LEAD STYLE, UNLESS OTHERWISE NOTED, LAYER PACKAGE POSITIONS -02 THRU -06.
- 10. ORDERS WILL BE PACKAGED ACCORDING TO THE SAMTEC PACKAGING EFFICIENCY STANDARDS (SPES) FOUND ON WWW.SAMTEC.COM.

11. ATTACH LABEL TO EACH REEL

UNLESS OTHERWISE SPECIFIED, DIMENSIONS ARE IN INCHES. TOLERANCES ARE:

DECIMALS .XX: ±.01 [.3] .XXX: ±.005 [.13] .XXXX: ±.0020 [.051]

PROPRIETARY NOTE THIS DOCUMENT CONTAINS CONFIDENTIAL AND PROPRIETARY INFORMATION AND ALL DESIGN AND SALES RIGHTS ARE EXPRESSLY RESERVED BY SAMTEC. INC. THIS DOCUMENT SHALL NOT BE DISCLOSED, IN WHOLE OR PART. TO ANY LINALITHORIZED PERSON OR ENTITY NOR REPRODUCED, TRANSFERRED OR INCORPORATED IN ANY

DO NOT SCALE DRAWING

INSULATOR: BLACK, LCP, UL 94 VO TERMINAL: PHOS BRONZE

OTHER PROJECT IN ANY MANNER WITHOUT THE EXPRESS

HI-TEMP TERMINAL MICRO-STRIP (DOUBLE ROW)

520 PARK FAST BLVD, NEW ALBANY, IN 47150

PHONE: 812-944-6733

e-Mail info@SAMTEC.com

PACKAGING

PICK & PLACE OPTION

-P: PICK & PLACE PAD

(SEE SHT 2, FIG 3)

(USE PPP-22)

(5 POS MIN)

POLARIZING OPTION

STAKED (6 POS MIN)

(SEE SHT 2, FIG 2) (SAMTEC'S DISCRETION)
-LC: LOCKING CLIP

(USE LC-05-X)

LEAD STYLE | TERMINAL SPEC

OR MOLDED (5 POS MIN)

(SEE SHT 2, FIG 4) (5 POS MIN)

TABLE 1

T-1M6-13-X-2

T-1M6-04-X-2

T-1M6-04-X-2

T-1M6-13-X-2

T-1M6-13-X-2

T-1M6-05-X-2

T-1M6-15-X-2

T-1M6-16-X-2

T-1M6-16-X-2

T-1M6-16-X-2

PACKAGING TUBE

PT-1-24-02-44

PT-1-24-01-29 (SEE NOTE 8)

PT-1-24-09-29 (SEE NOTE 8)

PT-1-24-02-46 (SEE NOTE 8)

PT-1-24-03-44 (SEE NOTE 9)

PT-1-24-01-44 (SEE NOTE 9)

TABLE 2

OPTION -A: ALIGNMENT PIN

-01

-02

-03

-51

-52

-53

-54

-55

-56

-57

LEAD STYLE

-01, -02, -03, -51 -52, -01-P, -02-P

-53. -54

-55, -56

-57

-53-P

-54-P, -55-P

-56-P, -57-P

BLANK: TUBES (SEE NOTES 8, 9 & 10)

-FR: FULL REEL QTY TAPE & REEL

(SEE NOTES 10 & 11)

-XXX: POLARIZING SPECIFICATION

(INDICATES POS TO BE OMITTED)

"B"

.230 [5.84]

.100 [2.54]

.125 [3.18]

.190 [4.83]

.205 [5.21]

.285 [7.24]

.335 [8.51]

390 [9.91]

.405 [10.29]

.430 [10.92]

PLUG

TP-03

TP-03

TP-03

TP-03

TP-03

TP-07

-TR: TAPE & REEL (SEE NOTES 10 & 11)

HTMS-1XX-XX-X-D-SM-XX-XXX-X-XX

12/12/2000 SHEET 1 OF 2

FAX: 812-948-5047

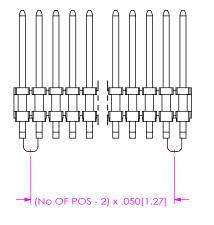
code 55322

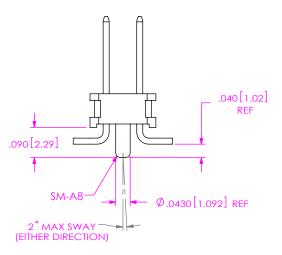
ANGLES

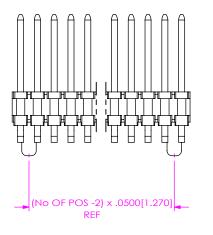
BY: DEAN P

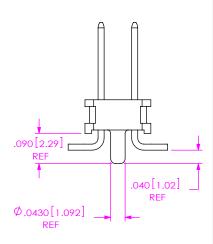
F:\DWG\MISC\MKTG\HTMS-1XX-XX-X-D-SM-XX-XXX-X-XX-MKT.SLDDRW

REVISION AJ





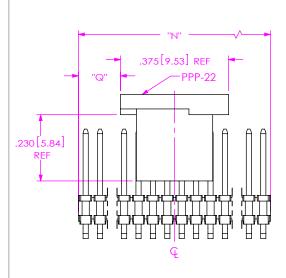




STAKED ALIGNMENT PIN (6 POSITIONS MINIMUM)

FIG 2
-A OPTION: ALIGNMENT PIN
(DIFFERENT AS SHOWN, OTHERWISE SAME AS FIG 1)

MOLDED ALIGNMENT PIN (5 POSITIONS MINIMUM)



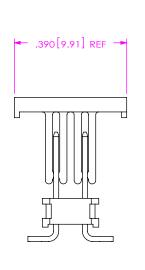
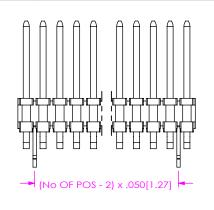


FIG 3 -P: PICK & PLACE "N" = USE MEASURED DIM "Q" = {("N" - .375 [.375]) / 2} ± .020 [.51]



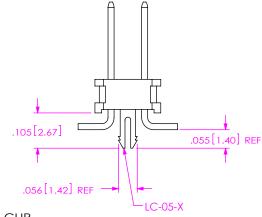


FIG. 4
-LC OPTION: STAKED LOCKING CLIP
(5 POSITIONS MINIMUM)
(DIFFERENT AS SHOWN, OTHERWISE SAME AS FIG. 1)

PROPRIETARY NOTE THIS DOCUMENT CONTAINS CONFIDENTIAL AND PROPRIETARY INFORMATION AND ALL DESIGN, MANUFACTURING, REPRODUCTION, USE, PATENT RIGHTS AND SALES RIGHTS ARE EXPRESSLY RESERVED BY SAMTEC, INC. THIS DOCUMENT SHALL NOT BE DISCLOSED, IN WHOL

MANUFACTURING, REPRODUCTION, USE, PATENT RIGHTS
AND SALES RIGHTS ARE EXPRESSLY RESERVED BY SAMITIC,
INC. THIS DOCUMENT SHALL NOT BE DISCLOSED, IN WHOLE
OF PAST, TO ANY UNALITHORIZED PERSON OR ENTITY HOR
REPRODUCED, TRANSFERRED OR INCORPORATED IN ANY
OTHER PROJECT IN ANY MANNER WITHOUT THE EXPRESS
WRITTEN CONSENT OF SAMITEC, INC.

DO NOT SCALE DRAWING

SHEET SCALE: 2:1

SAM LEC

520 PARK EAST BLVD, NEW ALBANY, IN 47150 PHONE: 812-944-6733 FAX: 812-948-5047 e-Mail info@SAMTEC.com code 55322

DESCRIPTION:

HI-TEMP TERMINAL MICRO-STRIP (DOUBLE ROW)

HTMS-1XX-XX-X-D-SM-XX-XXX-X-XX
BY: DEAN P 12/12/2000 SHEET 2 OF 2

F:\DWG\MISC\MKTG\HTMS-1XX-XX-X-D-SM-XX-XXX-X-XX-MKT.SLDDRW