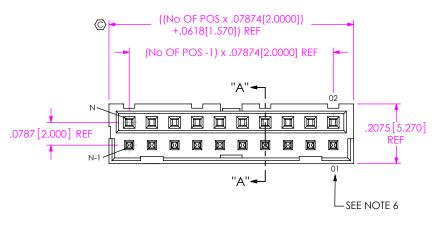


DO NOT **SCALE FROM** THIS PRINT



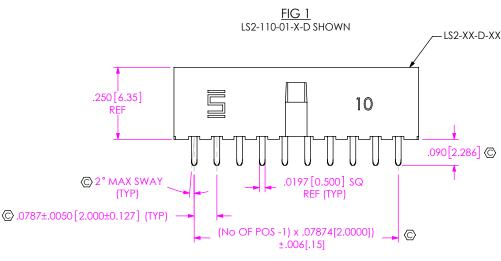


TABLE 2			
STYLE	OPTION	TERMINAL	CONTACT
-01		T-1S13-20-XXX-2	C-79-01-XXX
	-RA1	T-1S13-03-XXX-2	C-79-12-XXX
	-RA2	T-1S13-10-XXX-2	C-79-12-XXX
-02		T-1S13-13-XXX-2	C-79-12-XXX

NOTES:

- 1. © REPRESENTS A CRITICAL DIMENSION.
- 2. BURR ALLOWANCE: .003[.08] MAX.
- 3. MAXIMUM CUT FLASH: .015[.38].
 4. MINIMUM PUSHOUT FORCE; TERMINALS: 2 LBS, CONTACTS: .5 LBS.
- 5. MAXIMUM ALLOWABLE BOW: .002 INCH/INCH AFTER ASSEMBLY. 6. SEE APPLICATION VIEWS (SHEET 3) FOR POSITION 01 LOCATION.
- . ALL PIN TO PIN DIMENSIONS TO BÉ MEASURED FROM TIP TO TIP.
- 8. DIMENSION TO BE MEASURED AT BEND. 9. SHEAR TAILS TO DIMENSION SHOWN.
- 10. TUBES ARE STANDARD PACKAGING.
- 11. ORDERS WILL BE PACKAGED ACCORDING TO THE SAMTEC
- PACKAGING EFFICIENCY STANDARDS (SPES) FOUND ON WWW.SAMTEC.COM

12. ATTACH LABEL TO EACH REEL

LS2-1XX-XX-XX-D-XXX-X-XX

No OF POSITIONS -05, -10, -15, -20, -25, -30 (PER ROW)

LEAD STYLE

-01: THROUGH HOLE -02: SURFACE MOUNT

PLATING SPECIFICATION

-F: FLASH SELECTIVE GOLD (USE T-1S13-XX-F-2 & C-79-XX-F) -FM: FLASH SELECTIVE GOLD

MATTE TIN REMAINDER (USE T-1S13-XX-F-2 & C-79-XX-F) -L: LIGHT SELECTIVE GOLD

(USE T-1S13-XX-L-2 & C-79-XX-L) -LM: LIGHT SELECTIVE GOLD MATTE TIN REMAINDER (USE T-1S13-XX-L-2 & C-79-XX-L)

-S: SELECTIVE GOLD (USE T-1S13-XX-S-2 & C-79-XX-S)

-SM: SELECTIVE GOLD MATTE TIN REMAINDER (USE T-1S13-XX-S-2 & C-79-XX-S)

G: GOLD (USE T-1S13-XX-G-2 & C-79-XX-G)

-H: HEAVY GOLD (USE T-1S13-XX-H-2 & C-79-XX-H)



(SEE FIG 2)

TAIL OPTION

OPTION

-RA1: RIGHT ANGLE-SHROUD DOWN (SEE FIG 3)

ÎLEAD STYLE -02 ONLYI

PACKAGING

-K: POLYIMIDE FILM PAD

[LEAD STYLE -02 ONLY]

(USE LS2-XX-D-XX-A, SEE FIG 6)

BLANK: TUBES (SEE NOTE 10)

(SEE NOTE 11 & 12)

(USE K-DOT-.246-.375-.005, SEE FIG 5)

-FR: FULL REEL QTY TAPE & REEL

-TR: TAPE & REEL (SEE NOTE 11 & 12)

-RA2: RIGHT ANGLE-

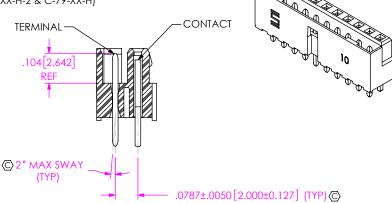
-A: ALIGNMENT PIN

PICK & PLACE

SHROUD UP (SEE FIG 4) [AVAILABLE ONLY ON LEAD STYLE -01]

ROW SPECIFICATION

-D: DOUBLE (USE LS2-XX-D-XX)



SECTION "A"-"A"

UNLESS OTHERWISE SPECIFIED. DIMENSIONS ARE IN INCHES. TOLERANCES ARE:

DECIMALS **ANGLES** .XX: ±.01 [.3] .XXX: ±.005 [.13] .XXXX: ±.0020 [.051]

SOCKET: PHOS BRONZE

TERMINAL: PHOS BRONZE

INSULATOR: LCP, COLOR: BLACK

THIS DOCUMENT CONTAINS CONFIDENTIAL AND PROPRIETARY INFORMATION AND ALL DESIGN, MANUFACTURING, REPRODUCTION, USE, PATENT RIGHTS AND SALES RIGHTS ARE EXPRESSLY RESERVED BY SAMTEC, INC. THIS DOCUMENT SHALL NOT BE DISCLOSED, IN WHOLE OR PART, TO ANY UNAUTHORIZED PERSON OR ENTITY NOR REPRODUCED, TRANSFERRED OR INCORPORATED IN ANY OTHER PROJECT IN ANY MANNER WITHOUT THE EXPRESS

PROPRIETARY NOTE

DO NOT SCALE DRAWING

SHEET SCALE: 3:1

DESCRIPTION

2mm TERMINAL/SOCKET COMBO

FAX: 812-948-5047

LS2-1XX-XX-XX-D-XXX-X-XX

520 PARK EAST BLVD, NEW ALBANY, IN 47150

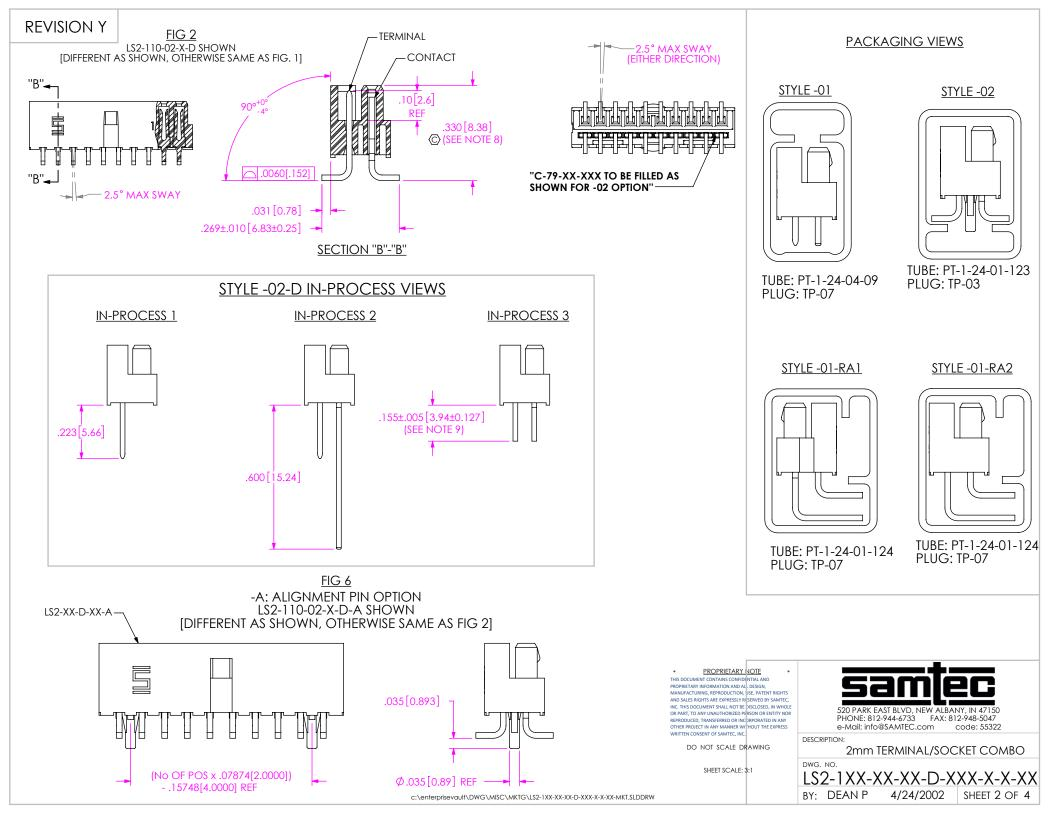
PHONE: 812-944-6733

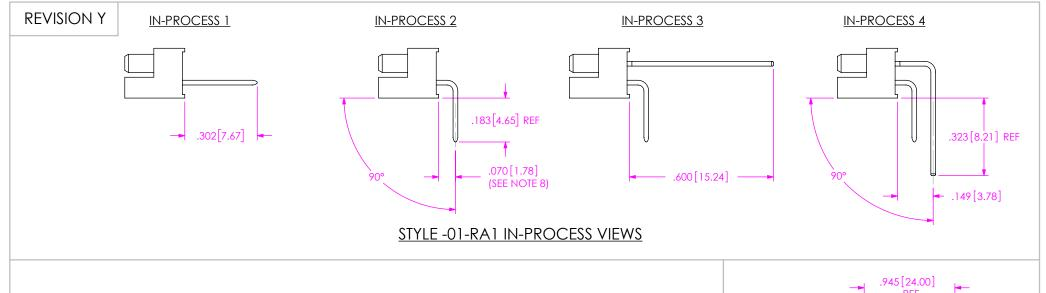
e-Mail: info@SAMTEC.com

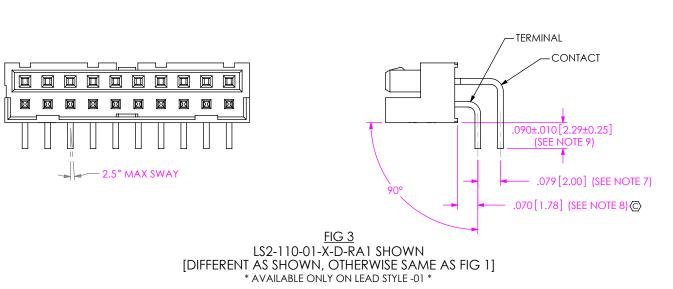
BY: DEAN P

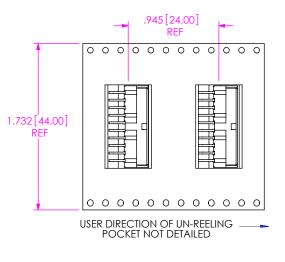
4/24/2002 SHEET 1 OF 4

c:\enterprisevault\DWG\MISC\MKTG\LS2-1XX-XX-X-XX-XX-X-XX-MKT.SLDDRW





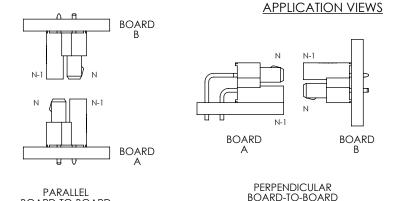






STYLE-01-RA1 PACKAGING VIEW

PARTS MUST BE ORIENTED PER THE DESIGN OF THE POCKET AND POCKET TOOL. POCKETS DESIGNED AFTER REVISION Q MUST ORIENT PARTS PER THIS VIEW.



BOARD-TO-BOARD

Ν N-1 -RA1 -RA2

> **IN-LINE PARALLEL BOARD-TO-BOARD**

c:\enterprisevault\DWG\MISC\MKTG\LS2-1XX-XX-XX-D-XXX-X-X-XX-MKT.SLDDRW



520 PARK EAST BLVD, NEW ALBANY, IN 47150 PHONE: 812-944-6733 FAX: 812-948-5047 e-Mail: info@SAMTEC.com

DESCRIPTION:

OR PART, TO ANY UNAUTHORIZED PERSON OR ENTITY NOR REPRODUCED, TRANSFERRED OR INCORPORATED IN ANY

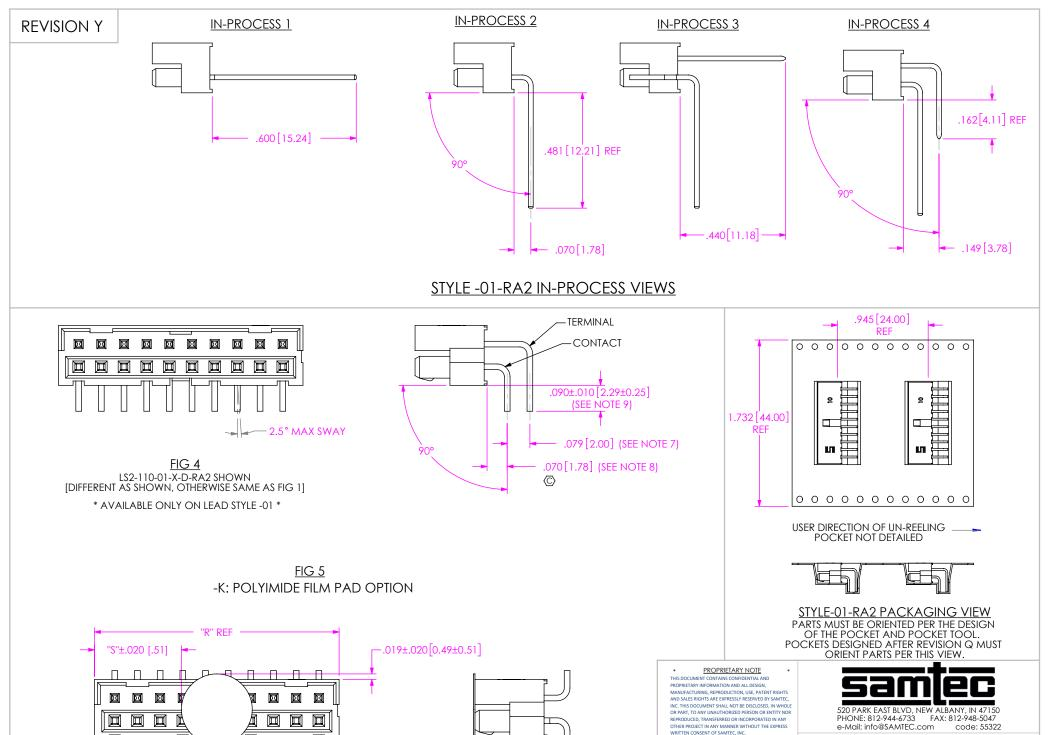
OTHER PROJECT IN ANY MANNER WITHOUT THE EXPRESS

DO NOT SCALE DRAWING

SHEET SCALE: 3:1

2mm TERMINAL/SOCKET COMBO

LS2-1XX-XX-XX-D-XXX-X-XX 4/24/2002 SHEET 3 OF 4 BY: DEAN P



.335[8.51]

c:\enterprisevault\DWG\MISC\MKTG\LS2-1XX-XX-XX-D-XXX-X-XX-MKT.SLDDRW

-∅.246[6.25] REF

"R" = (No OF POS x .07874[2.0000]) +.06181[1.570]
"S" = ("R" - .2460[6.248]) / 2

DESCRIPTION:

BY: DEAN P

2mm TERMINAL/SOCKET COMBO

4/24/2002 SHEET 4 OF 4

LS2-1XX-XX-XX-D-XXX-X-XX

DO NOT SCALE DRAWING

SHEET SCALE: 3:1